

# HOW TO ACTIVATE THE ACTIVATION CARD ON iOS DEVICES?





#### STEP 1

Download **Fazilet Calendar** from the App Store. If you already have it installed, please check to see that it is **updated**.

### STEP 2

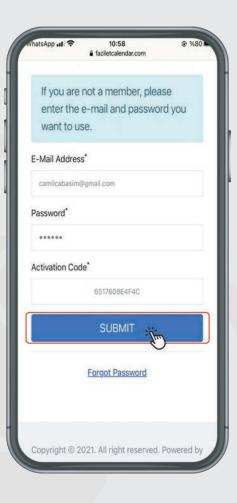
Visit www.fazilettakvimi.com in your internet browser and choose **USE ACTIVATION CARD**.

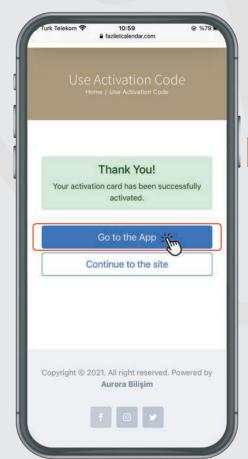


#### STEP 3

If you are a member, you can activate the code by entering your user information.

If you are not a member, then enter your email and a 6 character password you would like to use. Enter the Activation Code found on your card in the relevant field and choose **SUBMIT.** 





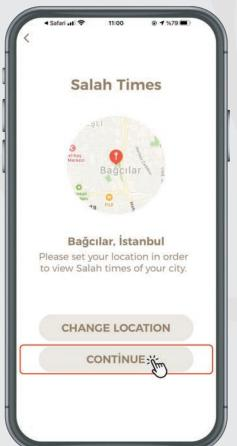
#### STEP 4

After the code has been activated, on the next screen click **GO TO THE APP**.

## STEP 5

After choosing your preferred language click **CONTINUE**.





## STEP 6

Once you choose your location click **CONTINUE**.

Your daily guide Fazilet Calendar with you every day of the year!

